

Synthesis Funding Limited Investor Report as at 31 October 2008

Notes in Issuance		
Programme Limit	R 15,000,000,000	
% Notes issued	51.45%	
% Notes available for future issuance	48.55%	
Total Notes Outstanding - Market Value	R 7,585,183,961	
Total Notes Outstanding - Face Value	R 7,718,000,000	
Largest daily issuance within reporting cycle - Face Value	R 1,154,000,000	
Number of Series in Issue	30	
Maximum Maturity allowed	364 days	
Longest Remaining Maturity - Days	116 days	
Shortest Remaining Maturity - Days	7 days	
Average Maturity - Days	54 days	
Conditions Precedent that prevent issue of Notes (Yes/No)	No	
Ratings of Notes	Prime -1.za/F1+(zaf)	

Facilities			
Liquidity			
Minimum Liquidity Commitment	R 7,722,800,000		
Amount drawn down	Nil		
Programme Wide Credit Enhancement	N/A		
Programme Wide Credit Enhancement available	N/A		
Programme Wide Credit Enhancement required	N/A		
Programme Wide Credit Enhancement drawn down	N/A		

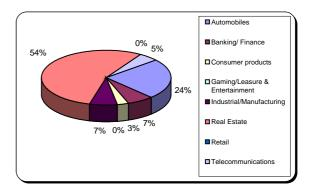
Assets - General information		
Total Assets - Book Value	ok Value R 7,591,179,751	
Number of Assets in Program		
Participating Eligible Investment	1	
Rated Securities	10	
Rated ABS	43	
Maximum Legal Maturity	36.74 Years	
Expected Average Maturity	2.23 Years	
Largest % of any Participating Asset (Principal Balance)	6.69%	



Assets - Details

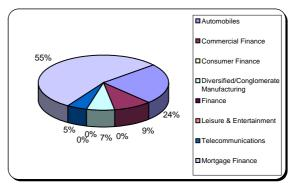
% of Participating Assets

	Total	100.00%
	Telecommunications	5.08%
	Retail	0.00%
	Real Estate	54.62%
	Industrial/Manufacturing	6.95%
	Gaming/Leasure & Entertainment	0.00%
	Consumer products	2.78%
(Fitch)	Banking/ Finance	6.70%
Industry Category	Automobiles	23.86%



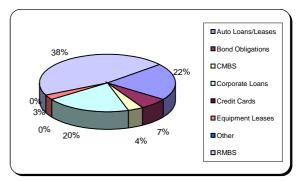
Industry Category (Moody's)

Total	100.00%
Mortgage Finance	54.62%
Telecommunications	5.08%
Leisure & Entertainment	0.00%
Finance	0.01%
Diversified/Conglomerate Manufacturi	6.95%
Consumer Finance	0.00%
Commercial Finance	9.47%
Automobiles	23.86%



Asset Category (Fitch)

Auto Loans/Leases 20.75% **Bond Obligations** 6.69% CMBS 3.66% Corporate Loans 20.33% Credit Cards 0.00% **Equipment Leases** 2.78% Other 0.01% **RMBS** 45.77% Total 100.00%



Asset Category (Moody's)

6.69% Bonds Auto Loans/Leases 20.75% 20.33% Corporate Loan **Commercial Mortgages** 3.66% Credit Card Receivables 0.00% Equipment Lease Receivables 2.78% Other 0.01% Residential Mortgage Loans 45.77% 100.00% Total

